

# TABLE OF CONTENTS

v1.0 | 01.24, 22

# LOGO Primary 3 Alternates 4 COLOR PALETTE Primary 6 TYPOGRAPHY Primary & Substitute 7 Alternate & Special 9 Documents & Titles 10 Punctuation 11 GRAPHICS Content Standards 13 Templates 14

# LOGO

- Never size the logo so that the organization's name is illegible.
   Exception: when logo is used as letterhead.
- Use the graphic star as a secondary logo, red or blue, when the full logo is too large, and ensure the words "TexAmericas Center" are accompanied nearby.
- · Size variation, watermarking, and shadowing are acceptable.

### The following color options are available:

- Spot color, coated (1 or 2 colors)
- Spot color, uncoated (1 or 2 colors)
- Four-color process (CMYK)
- Black
- White (vector art only)
- RGB

To obtain any or all of the logos, please contact TexAmericas Center directly.

### Caution:

- Do not distort or alter the logo/logotype when outputting.
- · Do not add any words, images, or new elements without permission.
- · Do not stretch the logo.
- · Do not change the typeface of the logo.
- Do not modify the size or position relationship of any of the elements.
- The TexAmericas Center logo has been specifically drawn to create a unique mark.
- To ensure consistency in usage, use the electronic versions available.
- · Do not attempt to recreate the logo.
- The electronic files must not be altered in any way except to proportionally increase or decrease them in size.
- The white area surrounding the logo indicates the minimum clear space around the outer edges of the graphics, which is equal to the height of the "x" in "Tex." No other graphics should occupy this clear space.





# STANDARD MINIMUM CLEAR SPACE

The logo must keep a standard minimum clear space on all sides. The space is based off of the height of the letter "x" in the word "Tex."

This minimum clear space is accounted for in all .Al logo files.

This applies to ALL versions of the TexAmericas Center logo.



**Option #1** is to be used on official communications and for non-marketing activity in the Texarkana Region.

**Option #2** is to be used in General Administrative and non-marketing activity outside the Texarkana Region.

**Option #3** is to be used whenever possible for all marketing related activity.

**Option #4** is to be used as an identifier of the TexAmericas Center location on a map, with the goal this becomes a recognizable standalone image in target markets in the future.

### Registered Trademark (®) variations

The "Large ®" version is suitable for use in most applications such as corporate letterhead, envelopes, business cards, annual reports, brochures, ads, websites, posters, TV commercials, video, etc. The "Small ®" version is ONLY suitable for use in large applications such as three-dimensional signage, outdoor billboards, etc.







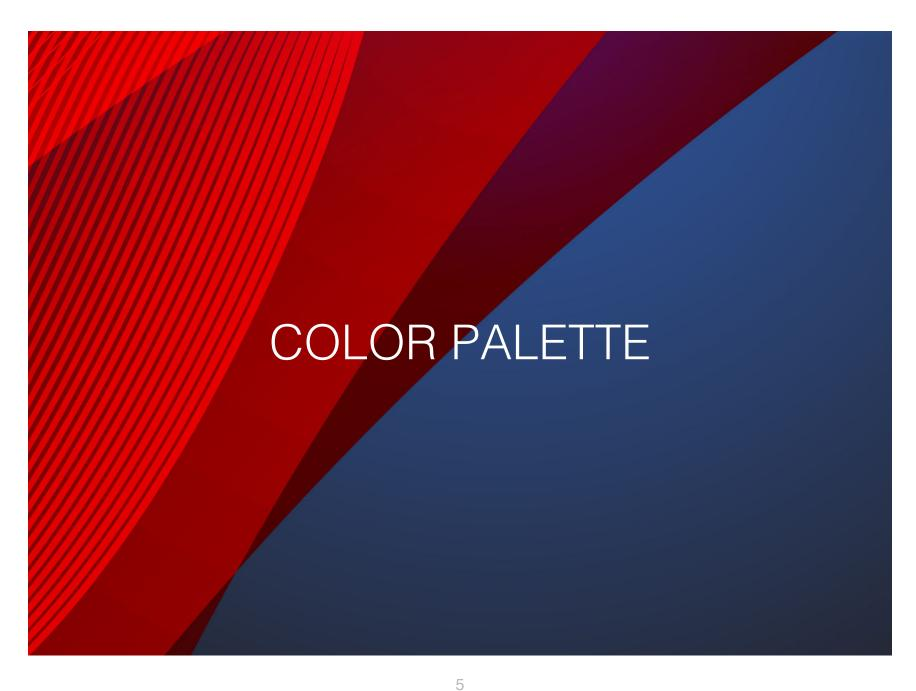
Texamericas

CENTER®

Texarkana USA

Build | Lease | Manage | Sell | Incentives | Logistics





# **COLOR PALETTE**



### **TEXAMERICAS BLACK**

PMS 426C CMYK 0, 0, 0, 100 RGB 0, 0, 0



### **TEXAMERICAS WHITE**

PMS 11-0601 TCX CMYK 0, 0, 0, 0 RGB 255, 255, 255



### **TEXAMERICAS RED**

PMS 201C PMS 201U CMYK 0,100, 63, 29 RGB 179, 8, 56



### **TEXAMERICAS BLUE**

PMS 2965C PMS 2965U CMYK 100, 38, 0, 64 RGB 0, 58, 9



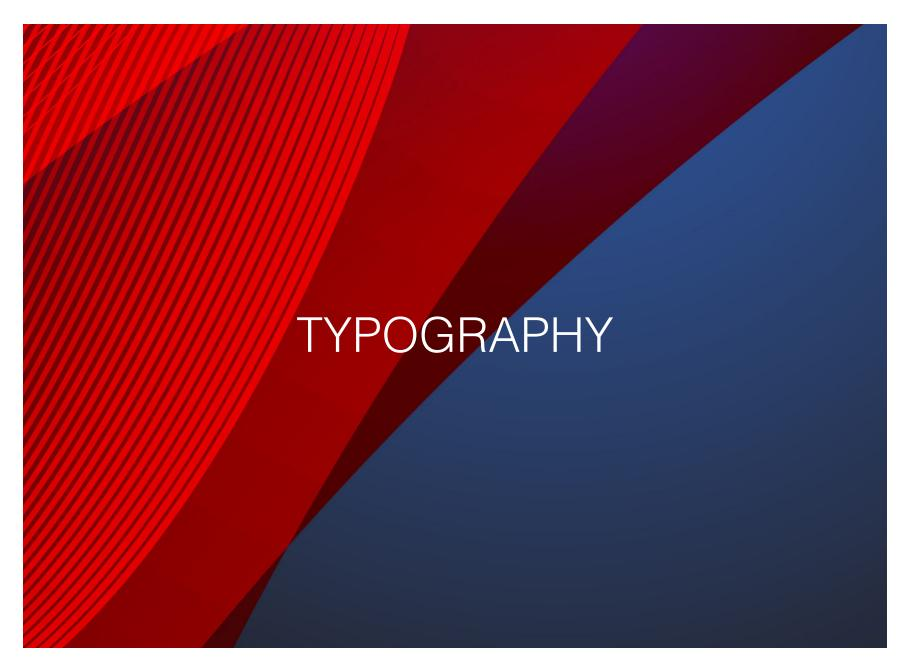
### **TEXAMERICAS GREY**

PMS 418 CMYK 1, 0, 9, 65 RGB 87, 88, 80



### **TEXAMERICAS LT GREY**

PMS 414 CMYK 0, 1, 6, 31 RGB 177, 176, 167



**PRIMARY & SUBSTITUTE FONTS** 

Use in email, newsletters, website, PowerPoints, etc.

It is easier for people to read a crisp font like Helvetica on a computer screen than it is to read a font like Garamond.

### **FONT GUIDELINES FOR HEADINGS & TEXT BODY**

These guidelines are to be used in creating all materials for websites, emails, newsletters, PowerPoints, presentations, and marketing materials. As always, they are guidelines, not rules, as unforeseeable situations and materials may fall outside of these guidelines and personal judgment should be exercised in determining if the Font Guidelines will not work.

# Helvetica (PRIMARY)

abcdefghijklmnopgrstuvwxyz ABCDEFGHIJKLMNOPGRSTUVWXYZ 1234567890

Helvetica Regular

Helvetica Oblique

Helvetica Bold

Helvetica Bold Oblique

Arial (SUBSTITUTE)

abcdefghijklmnopgrstuvwxyz ABCDEFGHIJKLMNOPGRSTUVWXYZ 1234567890

Arial Regular

Arial Italic

Arial Bold

Arial Bold Italic

**ALTERNATE & SPECIAL FONTS** 

**ALTERNATE FONT: Garamond** 

Use in large bodies of text to be printed.

CPI may need to be increased. Determined on an as needed basis.

SPECIAL FONT: Century Gothic

The use of a special font is acceptable when used for a special purpose, such as the title of a holiday card or marketing piece.

### **MISCELLANEOUS**

- Use the two basic colors (red, blue) and two fonts (Helvetica and Garamond) for all charts, graphics, and fonts whenever possible.
- For text body, use 10pt or 12pt font size with auto line spacing if template does not exist with this already programmed. Again, never use any font size that is too small to be legible.
- Use two line spaces after section ends and before next title, and use one line space after all titles.
- · No extra line space is needed between subheadings and body text.
- Font size may be "sized to fit" (reduced or increased) and/or bolded when absolutely necessary.
- · Page numbers should be right-aligned in the bottom footer.

# Garamond (ALTERNATE)

abcdefghijklmnopgrstuvwxyz ABCDEFGHIJKLMNOPGRSTUVWXYZ 1234567890

Garamond Regular

Garamond Italic

Garamond Medium

Garamond Medium Italic

**Garamond Bold** 

Garamond Bold Italic

# Century Gothic (SPECIAL)

abcdefghijklmnopgrstuvwxyz ABCDEFGHIJKLMNOPGRSTUVWXYZ 1234567890

Garamond Regular

Garamond Italic

**Garamond Bold** 

**Garamond Bold Italic** 

**DOCUMENTS & TITLES** 

### **DOCUMENTS**

(website, embedded or print newsletters, marketing materials)

### **Title**

(Helvetica, red, italic, 18pt)

### HEADING

(Helvetica, italic, blue, 12pt, all caps)

### SUBHEADING ONE

(Helvetica, red, italic, 10pt)

### Sub-Heading Two

(Helvetica, bold, italic, red, 10pt)

### Text Body

(Helvetica, black, 10pt)

# Title for Presentations

(Helvetica, blue, no accent or effects, 36pt)

# Subheading

(Helvetica, red, no accent or effects, 32pt)

# Main Text

(Helvetica. blue. no accents or effects, 28pt)

# Lists/Bullet Points

(Helvetica, blue, no accents or effects, 24pt)

### **EMAIL FOOTER**

Any additional informational announcements should be sized relative to the main email footer and follow our graphical standards.

Name Bookman (Old Style, Blue, 12pt)

Job Title, Bookman (Old Style, Italics, Blue, 10pt)

Standard Logo

Organization Name (Old Style, Blue, 12pt)

TAC Services (Old Style, Italics, Blue, 10pt, words parted by vertical

slash Old Style, Italics, Red, 10pt, )

Org Description (Old Style, Italics, Blue, 10pt)

Incentives (Old Style, Italics, Blue, 10pt, organized by Federal on one line and State on second)

Organization Address (Old Style, Italics, Blue, 10pt)

Cell Phone (Old Style, Italics, Blue, 10pt – phone as icon)

Office (Main Line) (Old Style, Italics, Blue, 10pt – Phone as icon)

Email (Old Style, Italics, Blue, 10pt – email address exposed)

Assistant: (Assistant name bolded, Old Style, Italics, Blue, 10pt with email address exposed)

Social Media Icons Order (LinkedIn, Facebook, YouTube)

Eric Voyles
Executive Vice President
Chief Economic Development Officer

# ^mericas

**TexAmericas Center** 

Build | Lease | Manage | Sell | Incentives

12,000 acres - 3,000,000sf - Logistics Services (Transload & 3PL)

US - FTZ #258 / HUBZone / NMTC / Opportunity Zone

Texas - Enterprise, Reinvestment & Defense Readjustment Zones

107 Chapel Lane

New Boston, TX 75570 Cell 2: (903) 306-8923

Office (Main Line) : (903)223-9841

E-Mail: <u>Eric.Voyles@texamericascenter.com</u>

Assistant: Mrs. Devon McCloskey

E-Mail: Devon.McCloskey@texamericascenter.com

### PUNCTUATION

Consistency is crucial. Use commas or semicolons before all conjunctions and use one space to separate the next word. Use two spaces after a period and colon.

## Remain consistent regarding the following punctuation guidelines as well:

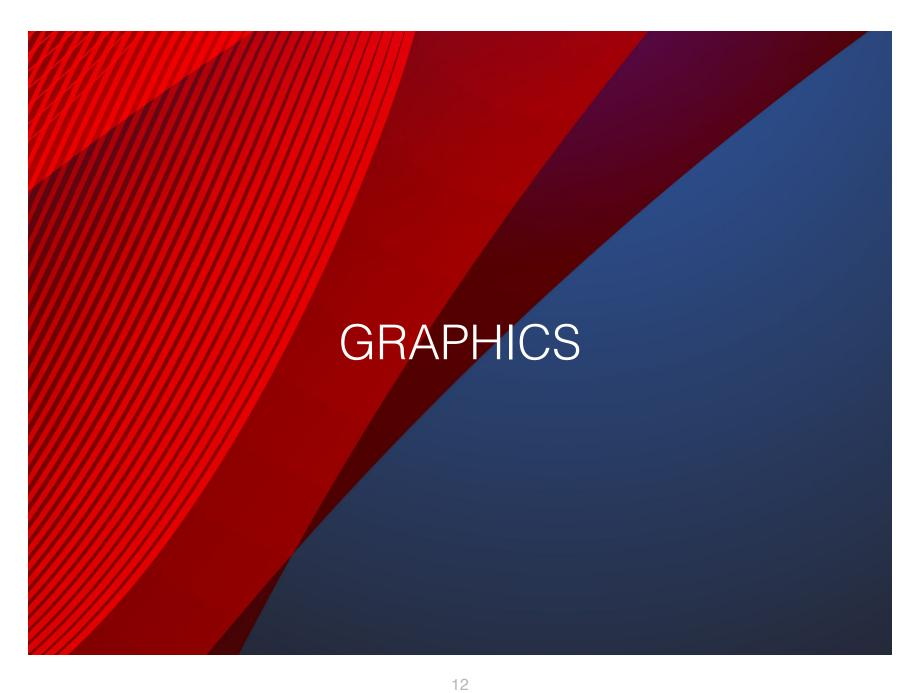
- "TexAmericas" is always conjoined. "Center" is always capitalized and separated by one space. The exception is in the website and email address where the entirety is conjoined and the "T", "A" and "C" are capitalized, "www.TexAmericasCenter.com."
- A tag line for TexAmericas Center has not been developed, yet.
   Express permission is required to place a tag line with the corporate name or logo.
- Capitalize area and region when they follow TexAmericas Center: "TexAmericas Center Area" or "TexAmericas Center Region."
- Capitalize Million and Billion after a number: "\$7.5 Million" or "\$2.8 Billion."
- Abbreviate square foot after a number like this: "45,000 sq. ft. expansion" and we write out square feet: "...adding 45,000 square feet to the building."
- Strive for consistency with commas before conjunctions: "one, two, and three" – or no comma (just be consistent).
- Once we write out something and abbreviate it in parenthesis afterwards, we can use the abbreviation throughout the remainder of a document.
- Use a comma in numbers with thousands: "1,200."

### INTERNAL DOCUMENT FILE PATHS

These should be:

- A page-footer
- In lightened font
- Helvetica
- 8 pt font size

If any document consists of more than one page, the footer should not be displayed on page 1. External documents should not have these.



# **GRAPHICS**

CONTENT STANDARDS

### **GENERAL CONTENT**

- Less is more. White space, less text, and minimal GOOD visuals are key to visual branding.
- There are two templates that TexAmericas Center uses for letterhead, they are: 1) General TAC Administrative Letterhead and 2) TAC Real Estate & Marketing Letterhead. To gain use to the appropriate and approved letterhead contact TexAmericas Center directly.
- TexAmericas Centers approved letterhead will come preformatted and ready for use.

### **ORGANIZATION NAME**

When writing the name of the organization, it is preferred to always use the organizations full name - "TexAmericas Center" in all type of forms, documents, marketing material, reports, etc....

In large word intensive reports or documents, it is permissible to use an abbreviated version of "TexAmericas Center." Make sure to always write out the full name of TexAmericas Center the first time that the organization is mentioned and then use "TAC," primary choice, or TexAmericas," secondary choice. Which ever is used, author should be consistent throughout document.

Regarding all documents - use templates as they have been created using our graphic standards and they should be used before any new documents are created from scratch.

- fax
- · news release
- · newsletters / email blasts
- PowerPoint
- · email footer
- · letters / memorandum
- · address and shipping labels

### **TITLES**

- · Capitalize staff, business leader, and organization titles.
- Capitalize titles as follows: "XYZ Company President Janyce Fadden" or "Janyce Fadden, President, XYZ Company."
- Also, make sure to spell out titles of organizations and accurate company name when first using within a document.

### **ALIGNMENT OF TEXT**

- · Left align or justify body text whenever applicable.
- · Either left align or center align titles.
- For body text with paragraphs, do not use an indentation to start the paragraph; put an extra line space between paragraphs (block paragraphs).
- Right-align the date in all formal letters when using General TAC Administrative Letterhead.

# **GRAPHICS**

**TEMPLATES** 

### **POWERPOINTS**

- Simplicity is the key. Text should be clean, BRIEF, and easily readable. Shorter is better!!!
- Main Text use 16pt Helvetica with 28pt line spacing recommended.
- Use the margins given in the TAC PowerPoint template from the footer's line and star.
- Avoid filling up all the white space in a slide: less is more.
- If wanting to highlight a singular point within a slide, use one of the highlight options below.
- Lists: use bullet points sparingly to indent list items to set them apart from main point of slide.
- As a rule, use one graph or chart per slide. Keep the graphs & charts easy to read and simple.
- The last slide in the deck should always contain and consist solely of the TAC logo, your name and title and contact information; it reinforces the brand and leaves the audience with the contact information.
- Use master slide of basic TAC PowerPoint template to create new presentations.

### **WEBSITE & EMAIL ADDRESSES**

Include the website address whenever possible:

<a href="http://www.TexAmericasCenter.com">http://www.TexAmericasCenter.com</a>

Include a word describing the hyperlink such as "Email" or "Website" whenever appropriate and do not leave an exposed link. Doing so is highly inappropriate.

### **PHONE NUMBERS**

Use periods instead of dashes and use "x:" instead of "ext." (+1.815.987.8118 x114).





